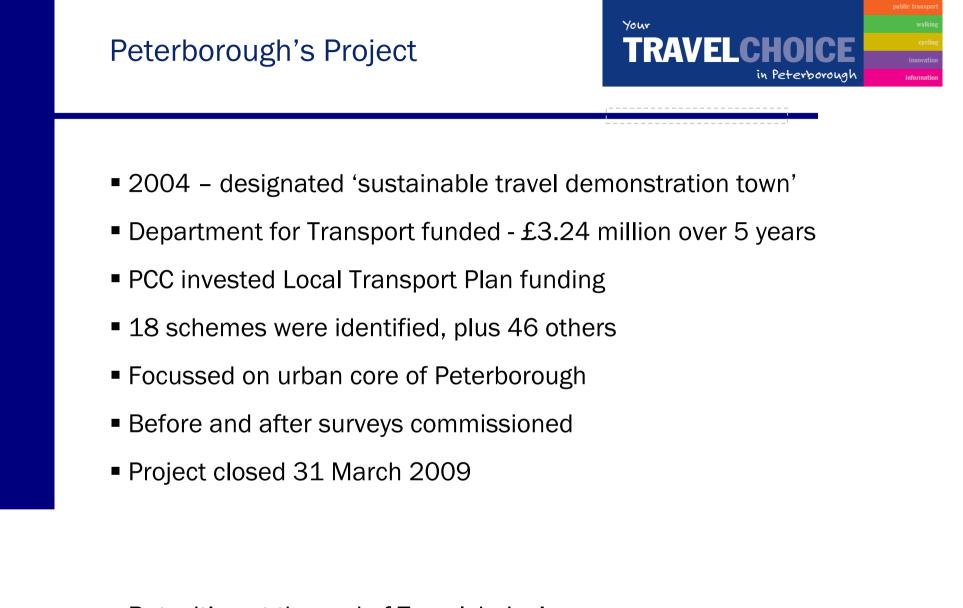
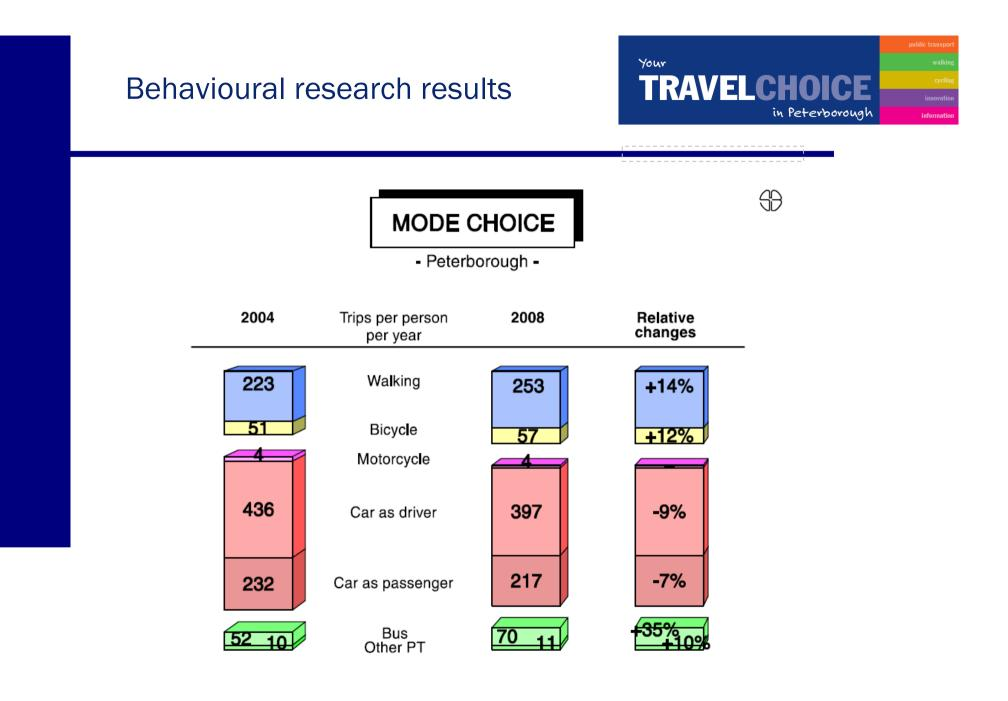


Travelchoice - Rural Working Group 30 September 2009



But....it's not the end of Travelchoice!





Peterborough Evaluation of ITM Programme, Socialdata/Sustrans, March2009

Your TRAVEL Measures for rural areas CH in Peterborough Continuing your journey from The Regional College TRAVELCHOICE Started April 09 Rural newsletters Interchange posters: Castor Ailsworth Glinton Local area guide maps for rural areas School Travel Plans Walking buses SJTS funding Walk to School Week Transport

Measures for rural areas



- Adult cycle training
- good going pledge and discounts
- Cycle map updated May 09
- Series of cycle guides, covering 7 areas
- www.carsharepeterborough.com





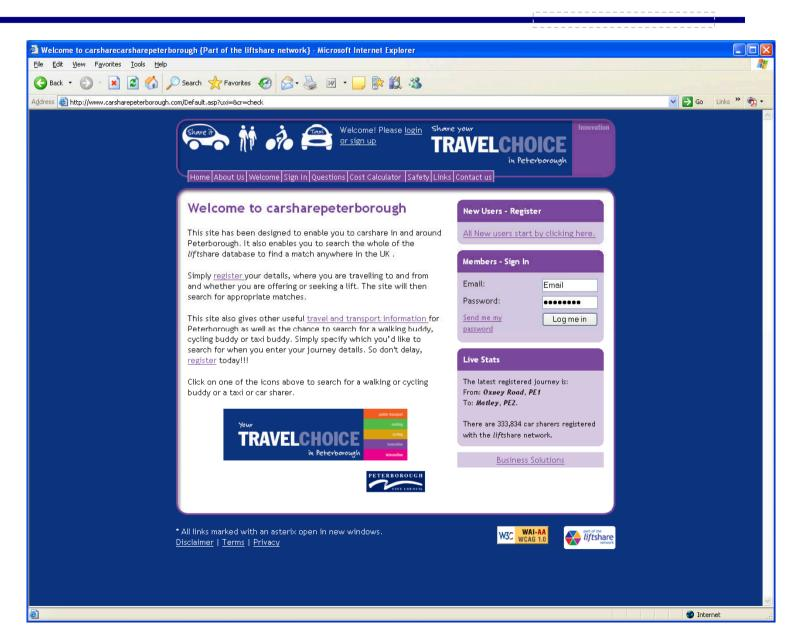








Car share Peterborough



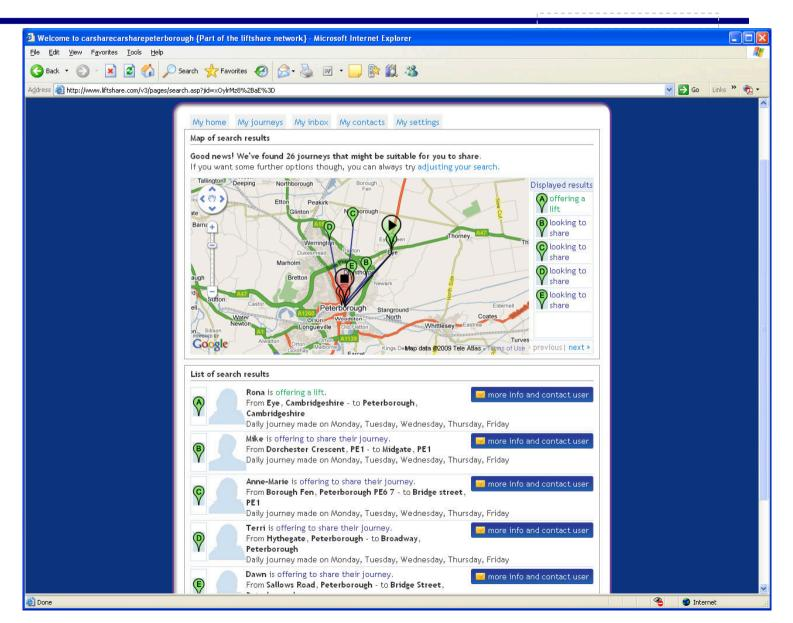


Car share Peterborough

| Ularia Facilitate Tarla (11) | | work} - Microsoft Internet Explorer | | |
|---------------------------------------|-----------------------------|--|------------------|--------------|
| View Favorites Tools Help | | | | |
| | iearch 🥂 Favorites 🥝 💈 | 3• 🥥 📕 · 📙 🧗 🕰 🚳 | | |
| http://www.liftshare.com/v3/pages/add | journey.asp | | | Go Links 🎽 🤇 |
| | <u></u> | Welcome back <u>Nicola</u> Share youv Logout TRAVELCHOI(in Peterbon ign In Questions Cost Calculator Safety Links Contact us) | CEE Innovation | |
| ſ | My home My journeys | My inbox My contacts My settings | | |
| | | and save your journey details | | |
| | | | | |
| | start location » destinatio | n * type of journey * journey details * save journey | | |
| | Please review your journe | y details, you can use the links below to edit any of the details. | | |
| | Type of journey: | offering or seeking a lift | • Edit | |
| | Making journey: | on daily or weekly basis | D Edit | |
| | Journey purpose: | commuting | 🕑 Edit | |
| | Journey start: | Eye, Cambridgeshire | 🕑 Edit | |
| | Journey destination: | Bridge street, PE1 | 💿 Edit | |
| | Leaving at: | 08:00 | 🕑 Edit | |
| | Returning at: | 17:30 | 🕑 Edit | |
| | Journey flexibility: | +/- 15 min | 🕑 Edit | |
| | Days travelling: | Monday, Tuesday, Wednesday, Thursday, Friday | • Edit | |
| | Display my journey to: | only members of my private groups | • Edit | |
| | If I couldn't find a BUDi: | I would drive on my own | 🕑 Edit | |
| | My comment: | No comments left for other users. | • Edit | |
| | Clear journey and start aga | Save journey and searc | | |
| | Preview of your journe | Glinton Newborough | Wisber St Mar | |



Car share Peterborough





- How better promote car share site, cycle training?
- How can we help improve accessibility?
- Cycle parking?
- Route branding? Solar lighting?
- Technology
- Support green tourism by raising awareness of how to get to local places of interest without the car?



Nicola Francis

Travelchoice Team Manager

01733 317484

nicola.francis@peterborough.gov.uk

This page is intentionally left blank